Needle Valves - Wellhead Gauge and Bleed Valves

Pressures to 30,000 psi (2068 bar)

Wellhead Gauge Valve										
Series	Tube Outside Diameter Size Inches	Connection Type	Orifice Size Inches (mm)	Rated C _V	Pressure Rating psi (bar) @ Room Temperature					
20GV	3/8	F375C	0.125 (3.18)	0.23	20,000 (1379)					
20GV	9/16	SF562CX	0.125 (3.18)	0.23	20,000 (1379)					
30GV	9/16	F562C	0.125 (3.18)	0.33	30,000 (2068)					
Bleed Va	lve									
20BV	3/8	SM375CX	0.093 (2.36)	-	20,000 (1379)					
20BV	9/16	SM562CX	0.093 (2.36)	-	20,000 (1379)					
30BV	9/16	M562C	0.093 (2.36)	-	30,000 (2068)*					
0	nown is in close 15,000 psi (10	ed position. 034 bar) in open	position. Glar	nds and co	ollars included					



Autoclave's Wellhead Gauge valves are designed for reliable shut-off service at a maximum working pressure of 30,000 psi (2068 bar). The Wellhead Gauge and Bleed Valves are standard in 316 stainless steel material. Special materials available on request.

Applications:

Wellhead Gauge Valve

- Sample Lines
- Instrument calibration

Bleed Valve

Pressure bleed

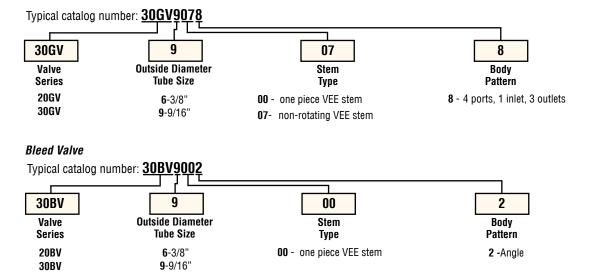
Ordering Procedure

Gauge Valve Features:

- One inlet, three outlet ports
- Metal-to-metal bubble tight shut-off
- Packing below stem threads
- Two piece non-rotating stem on standard valves

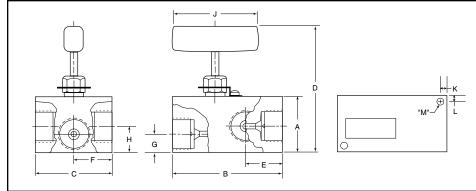
Bleed Valve Features:

- · One piece hex construction allows easy installation
- · Vent port tapped for plumbing to safe area
- Tee handle for easy operation
- · Positive blow out prevention on stem
- 1/8" NPT outlet connection



Wellhead Gauge Valve

Catalog	Connection Type	Connection Size	Pressure Rating psi (bar)	Dimensions - inches (mm)								Valve	
Number				A	В	C	D	E	F	G	H	J	Pattern
				-									
20GV6078	SF375CX	3/8	20,000	2.00	3.12	2.00	4.52	1.13	1.00	0.50	0.94	3.00	
20000070			(1379)	(50.80)	(79.25)	(50.80)	(114.80)	(28.58)	(25.40)	(12.70)	(23.83)	(76.20)	
20GV9078	SF562CX	9/16	20,000	2.00	3.88	2.75	4.54	1.31	1.38	0.66	0.94	3.00	See
			(1379)	(50.80)	(98.55)	(69.85)	(115.31)	(33.27)	(34.93)	(16.76)	(23.83)	(76.20)	Figure 1
30GV9078	F562C	9/16	30,000	2.00	3.88	2.75	4.50	1.31	1.38	0.66	0.94	3.00	
			(2068)	(50.80)	(98.55)	(69.85)	(114.30)	(33.27)	(34.93)	(16.76)	(23.83)	(76.20)	

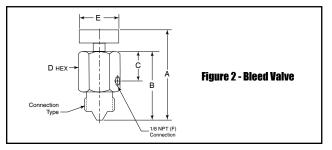


Mounting Dimensions									
	K	L	"M" Dia.						
20GV6078	.25 (6.4)	.25 (6.4)	.28 (7.1)						
20GV9078	.38 (9.7)	.38 (9.7)	.28 (7.1)						
30GV9078	.38 (9.7)	.38 (9.7)	.28 (7.1)						

Figure 1 - Wellhead Gauge Valve

Bleed Valve

Catalog Number	Connection C Type	Connection	Pressure Rating psi (bar)	Dimensions - inches (mm)								Value	
		Size		A	B	C	D	E	F	G	H	J	- Valve Pattern
20BV6002	SM375CX	3/8	20,000	3.23	2.42	1.12	1.38	1.50					
20BV9002	SM562CX	9/16	(1379) 20,000	(82.04) 3.68	(61.47) 2.86	(28.45) 1.12	(35.05) 1.38	(38.10) 1.50					See
20043002			(1379)	(93.47)	(76.64)	(28.45)	(35.05)	(38.10)					Figure 2
30BV9002	M562C	9/16	30,000	3.44	2.61	1.12	1.38	1.50					
			(2068)	(87.38)	(66.29)	(28.45)	(35.05)	(38.10)					



All general terms and conditions of sale, including limitations of our liability, apply to all products and services sold.

! WARNING !

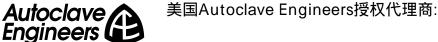
FAILURE OR IMPROPER SELECTION OR IMPROPER USE OF THE PRODUCTS AND/OR SYSTEMS DESCRIBED HEREIN OR RELATED ITEMS CAN CAUSE DEATH. PERSONAL INJURY AND/OR PROPERTY DAMAGE.

This document and other information from Snap-tite, Inc., its subsidiaries and authorized distributors, provides product and/or system options for further investigation by users having technical expertise. It is important that you analyze all aspects of your application and review the information concerning the product or system in the current product catalog. Due to the variety of operation conditions and applications for these products or systems, the user, through its own analysis and testing, is solely responsible for making the final selection of the products and systems and assuring that all performance, safety and warning requirements of the application are met. The products described herein, including without limitation, product features, specifications, designs, availability and pricing, are subject to change by Snap-tite, Inc. and its subsidiaries at any time without notice.



Industrial Estate Whitemill-Wexford Republic of Ireland PH: 353 53 914 1566 FAX: 353 53 914 1582

ISO-9001 Certified 02-1250SE-0109



信德迈科技(北京)有限公司 CNMEC Technology Company 地址:北京朝阳区望京街10号望京SOHO-T1-C座2115室 邮编:100102 QQ:1152366120 电话:010-8428 2935 手机:139 1096 2635 传真:010-8428 8762 Http://www.cnmec.biz E-mail : sales@cnmec.biz